▶ CITING GALE DATABASES ENTRIES WITH NOODLETOOLS

All of the sources in Student Resources in Context and in Opposing Viewpoints have been printed somewhere else before.

★You need to look at the date to be able to cite it in Noodletools.★

Year (2013) = Reference Source

Month and Year (MAY 2013) = Magazine or Journal

Month, Day and Year (MAY 1, 2013) = Newspaper

Season and Year = Journal (most likely)

Source Citation

Fellenz, Marc R. "Animal Rights." *Encyclopedia of Science, Technology, and Ethics.* Ed. Carl Mitcham. Vol. 1. Detroit: Macmillan Reference USA, 2005. 74-77. *Student Resources In Context.* Web. 7 Nov. 2013.

A date of publication as a year and includes a publisher (in this example, Macmillan Reference) it is most likely a book or reference source

REFERENCE SOURCES INCLUDE ANYTHING WITH THE WORDS ENCYCLOPEDIA OR DICTIONARY IN THE TITLE

Source Citation

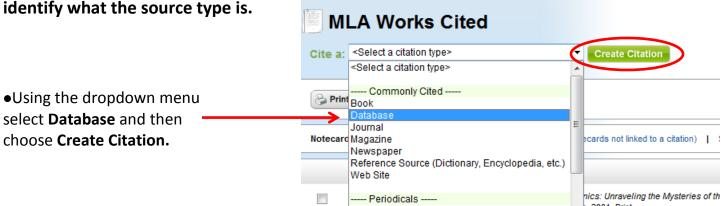
Burrough, Bryan. "The Birth of an Energy Boom." New York Times 3 Nov. 2013: 7(L). Student Resources In Context. Web. 7 Nov. 2013.

A full date of day, month, and year is most likely a newspaper.

Also if the title of the source has the words *Post, Times*, or the name of a city in it (in this example there is a city and the word "Times"), it is probably a newspaper.

GALE Databases

The information in GALE'S databases has all been printed somewhere. It is your job to identify what the source type is



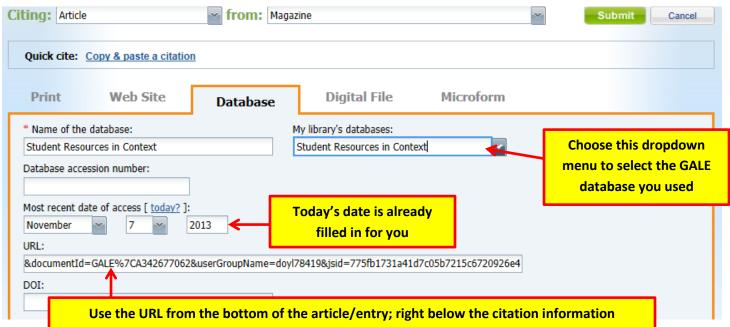
Next, you will be asked to choose what the original source was for your article/entry. Remember to have already looked at the date in GALE's citation information. (It usually follows the article at the bottom of the web page.)



5 AREAS TO BE ANSWERED:

SECTION 1: Name of the Database

SECTION 2: Date

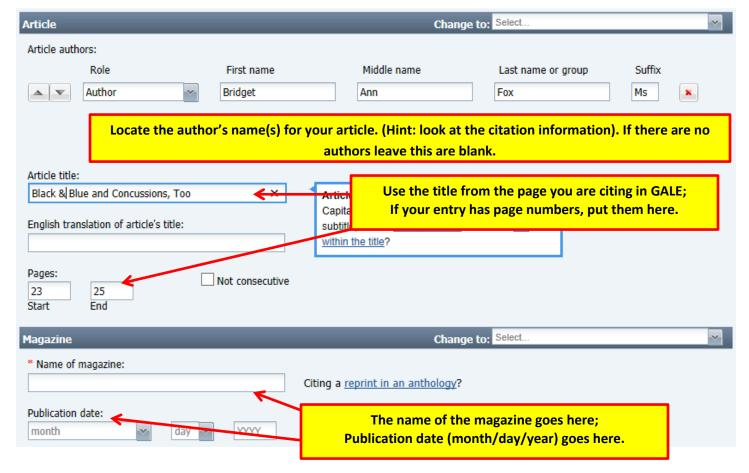


SECTION 3: URL

Use the URL (web page address) *from the bottom* of the GALE article you are citing. Scroll to the end of the article and it will be under the Source Citation (it's usually a very long URL). Select and right-mouse-click to copy and then paste the URL into NoodelTools.

SECTION 4: Title of the article/entry (the following screen capture is for a magazine source)

SECTION 5: ORIGINAL MAGAZINE LOCATION OF ARTICLE/ENTRY



★Every GALE article/entry is first assigned "Database" as Citation Type.

Next, you need to choose what type of source you are citing from the database.

Remember: you need to determine what type of source it originally came from based on the date type. When it doubt, Google the name of the source.

The screen captures above are from a magazine source. Other sources (reference, journal, newspaper, etc.) will all have a different look.

Remember the 5 things you need to cite for each entry no matter the source type:

- 1. Name of the Database
- 2. Date
- **3. URL**
- 4. Title of the article/entry
- 5. Original location of your article/entry